

Annual Competitiveness Analysis and Impact Estimation of Exchange Rates on Exports from Sub-National Economies of Indonesia













In 2019, ACI was ranked 12th globally, 2nd in Asia, and 1st in Singapore amongst 94 think tanks worldwide under the "Best University Affiliated Think Tank" category by the Think Tanks and Civil Societies Program at the University of Pennsylvania,

The Asia Competitiveness Institute (ACI) was established in August 2006 as a Research Centre at the Lee Kuan Yew School of Public Policy (LKYSPP), National University of Singapore (NUS). It aims to build the intellectual leadership and network for understanding and developing competitiveness in the Asia region. ACI seeks to contribute to the enhancement of inclusive growth, living standards, and institutional governance through competitiveness research on sub-national economies in Asia. It identifies mitigating issues and challenges for potential public policy interventions through close collaboration with regional governments, business corporations, policy think-tanks, and academics. ACI's three key research pillars include (I) Sub-national economies level competitiveness analysis and city-level liveability analysis; (II) Firm-level competitiveness analysis in 16 Asia economies; and (III) Singapore's long-term growth strategies and public policy analysis.

ACI's value propositions may be encapsulated in its acronym: Analytical inputs to initiate policies for policy-makers and business leaders in Asia Capacity building to enable others through improvement in productivity and efficiency Intellectual leadership to create pragmatic models of competitiveness and inclusive growth

The institute's core research competencies can also be encapsulated in this acronym describing our evidencebased assessments conducted on public policies for ASEAN in the context of the rise of China and India.

Vision and Mission

- · ACI's over-arching vision is to build up its research credibility with policy impact, contributing as a professional, world-class think-tank.
- ACI's mission is to establish our niche as a leading policy think-tank by identifying competitiveness trends, opportunities, and challenges, as well as promoting competition and synergizing complementarities amongst Asian economies and business corporations.
- ACI endeavours to articulate sound recommendations, entice discourse, and shape agenda in the arena of public policy amongst Asian governments.
- ACI undertakes evidence-based analysis of public policy issues and decisions, in order to provide assessment of their effectiveness as well as economic and societal impact.

Research Initiatives and Collaborations

- Identify trends of competitiveness and policy analysis on trade and investment of ASEAN, within the regional context of competition and complementarities with China and India.
- Identify competitive strengths and conduct policy analysis on Singapore within the context of regional economies with international benchmarking.
- We are regularly releasing three indices on liveability ranking including 64 Global Cities, 100 Greater China Cities, and 17 Shandong Cities.
- We have established an Ease of Doing Business (EDB) Index on Attractiveness to Investors, Business Friendliness, and Competitive Policies for 21 sub-national economies of India and 33 sub-national economies of Indonesia.
- We have signed Memoranda of Understanding (MoU) with The World Bank (2015), Enterprise Singapore formally known as SPRING Singapore (2014) and European Central Bank (2014). The MoU between The World Bank and National University of Singapore, coordinated through ACI, was signed in 2016.
- We have signed MoUs with various institutions in Greater China economies, including Institute of Economics at Shanghai Academy of Social Sciences (2019), Institute of World Economics at Shanghai Academy of Social Sciences (2016), Shandong Academy of Social Sciences (2015), Chongqing Municipal

- People's Government (2015), China Institute for Reform and Development, Haikou (2015), Counsellors' Office of the People's Government of Guangdong Province (LOI, 2014), and Chung-Hua Institution for Economic Research, Taiwan (2015).
- VII. We have signed MoUs with seven Chief Ministers' Offices in Uttarakhand (2019), Andhra Pradesh (2018, 2017 & 2015), Bihar (2015), Chhattisgarh (2015), Madhya Pradesh (2015), Odisha (2015), and Punjab (2015).
- VIII. We have signed a MoU with Committee for Acceleration of Priority Infrastructure Delivery at Coordinating Ministry for Economic Affairs, Indonesia (2016), Indonesia Investment Coordinating Board (2014), Indonesian Agency for Agricultural Research and Development at Ministry of Agriculture (2014), Indonesian President's Delivery Unit for Developing Monitoring and Oversight (2013), and Employer's Association of Indonesia (2013).
- IX. We have signed MoUs with Asian think-tanks and institutions, including Institute of Economic Growth, India (2018), Vietnam Chamber of Commerce and Industry, Vietnam (2016), Centre for Strategic and International Studies, Indonesia (2015), Institute of Strategic & International Studies, Malaysia (2015), Philippine Institute for Development Studies, the Philippines (2015), Thailand Development Research Institute, Thailand (2015), and Central Institute for Economic Management, Vietnam (2015).

About ACI's Research Pillars

ACI has consciously engaged in economic research that has significant relevance to Singapore and the Asian region. Over the years, ACI has focused on our expertise in quantitative competitiveness analysis and simulation, spinning off volumes of research output in the applications of our methodology and regional insight. At this stage, ACI has identified three core research pillars that will guide and define its research efforts moving forward. The three research pillars are as follows:

Pillar I. Sub-national Economies Competitiveness Analysis

ACI engages in systematic and methodical competitiveness analyses of the sub-national economies by using an evidence-based, empirical approach involving a comprehensive list of relevant indicators, which are categorised under multiple layers called the 'environments'. A number of our projects, including competitiveness analyses of Greater China, ASEAN-10, India, and Indonesia, as well as other thematic research projects, were conducted by adopting this common methodology, with potential variations in the specific environments and indicators. ACI's competitiveness analysis of Asian economies goes beyond the usual ranking to offer constructive policy recommendations on how individual member states can improve their rankings vis-à-vis their sub-national or regional peers through the application of the 'what-if' simulation, which provides the projected improvements of each state's ranking whereby the bottom one-fifth of its indicators are enhanced.

Pillar II. Micro-based Firm Level Competitiveness Analysis

Micro-based firm level competitiveness analysis is ACI's second research pillar that has been developed in view of the intrinsic importance of firm-level competitiveness in terms of productivity, efficiency, and governance. In the context of globalisation, mobility of economic activities, and blurring of borders, an understanding of the determinants and dynamics of firm-level competitiveness is paramount, in order for policy makers to adjust and prepare their industries for an increasingly competitive economic landscape. To this end, ACI has partnered with the European Central Bank to carry out research in this area, possessing a solid foundation in firm-level productivity research in the form of European Competitiveness Network database and methodology. ACI envisaged the expansion of Competitiveness Research Network (CompNet) into Asia, thereby pioneering the Asia's CompNet in encompassing 16 economies in Asia.

Pillar III. Singapore's Long-term Economic Growth Strategies and Public Policies Analysis

The third and imminent research pillar focuses on Singapore's long-term economic growth strategies in the context of changing circumstances, future trends, and emerging opportunities for Singapore in the decades ahead. In particular, ACI will take on the task of critically examining Singapore's public policy strengths and areas of improvement by assessing policy successes of the past, identifying new issues to address and the current policy gaps, through a systematic and evidence-based research inquiry using quantitative methodology and empirical data, leveraging on our network of policy experts.

Founding Patron and International Advisory Panel

Founding Patron Mr George Yeo

Visiting Scholar, Lee Kuan Yew School of Public Policy, National University

of Singapore & Former Minister of Foreign Affairs, Singapore

International Advisory Panel

Co-Chairs: Professor Michael Porter (2006–2010)

Bishop William Lawrence University Professor

Ms Marjorie Yang (2006-2012)

Chairman, Esquel Group

Members: Professor Kishore Mahbubani

Former Dean, Lee Kuan Yew School of Public Policy, National University of

Singapore

Dr Kuntoro Mangkusubroto

Former Head, President's Delivery Unit for Developing Monitoring and Oversight

(UKP4), Indonesia

Mr Narayana Murthy

Former Chairman, Infosys Technologies Limited

Mr Philip Yeo

Former Chairman, Enterprise Singapore

Mr Loh Khum Yean

Permanent Secretary, Ministry of Trade and Industry

Ms Yong Ying-I

Permanent Secretary, Public Service Division

Professor Chan Kam Leung Alan

Former Dean, College of Humanities, Arts and Social Sciences,

Nanyang Technological University

Asia Competitiveness Institute

Co-Directors: Associate Professor Tan Khee Giap (2011 till now)

Professor Tan Kong Yam (2011 till now)

Asia Competitiveness Institute - World Scientific Series

(ISSN: 2424-9912)

Series Editor: Tan Khee Giap (Lee Kuan Yew School of Public Policy, NUS, Singapore)

In the tradition of the Asia Competitiveness Institute (ACI) at the Lee Kuan Yew School of Public Policy, National University of Singapore (NUS), our research publications make a distinctive contribution to the understanding of economic development in Asia. These books, first published in 2013, in the Asia Competitiveness Institute - World Scientific Series evaluate and track competitiveness for the sub-national economies of China, India, Indonesia and ASEAN annually through combining leading-edge methodologies with an extensive dataset. The study covers four environments of competitiveness: (1) Macroeconomic Stability, (2) Government and Institutional Setting, (3) Financial, Businesses and Manpower Conditions, and (4) Quality of Life and Infrastructure Development. It also conducts "what-if" policy simulations to propose policy suggestions.

2018

Annual Competitiveness Analysis and Impact Estimation of Exchange Rates on Trade in Value-Added of ASEAN Economies

by Tan Khee Giap, Tan Kway Guan, Melissa Poh Wei Le & Doris Liew Wan Yin (Lee Kuan Yew School of Public Policy, NUS, Singapore)

Impact Estimation of Exchange Rates on Exports and Annual Update of Competitiveness Analysis for 34 Greater China Economies

by Tan Khee Giap, Zhang Xuyao & Mao Ke (Lee Kuan Yew School of Public Policy, NUS, Singapore)

Annual Competitiveness Analysis and Impact Estimation of Exchange Rates on Exports from Sub-National Economies of India

by Tan Khee Giap, Sasidaran Gopalan & Jigyasa Sharma (Lee Kuan Yew School of Public Policy, NUS, Singapore)

Annual Competitiveness Analysis and Impact Estimation of Exchange Rates on Exports from Sub-National Economies of Indonesia

by Tan Khee Giap, Nursyahida Ahmad, S Shalini Sivakrishnan & Doris Liew Wan Yin (Lee Kuan Yew School of Public Policy, NUS, Singapore)

2017

2017 Annual Competitiveness Analysis and Impact of Exchange Rates on Foreign Direct Investment Inflows to ASEAN Economies

by Tan Khee Giap, Luu Nguyen Trieu Duong, Chuah Hui Yin & Nguyen Duy (Lee Kuan Yew School of Public Policy, NUS, Singapore)

Balanced, Sustainable and Competitiveness Enhancement Study for Vietnam: A Critical Evaluation with Development Potentials

by Vu Tien Loc (Vietnam Chamber of Commerce and Industry, Vietnam), Tan Khee Giap, Luu Nguyen Trieu Duong & Nguyen Duy (Lee Kuan Yew School of Public Policy, NUS, Singapore)

^{*}More information on this series can also be found at http://www.worldscientific.com/series/aciwss

Asia Competitiveness Institute - World Scientific Series

Annual Competitiveness Analysis and Impact Estimation of Exchange Rates on Exports from Sub-National Economies of Indonesia

Tan Khee Giap

Co-Director, Asia Competitiveness Institute Lee Kuan Yew School of Public Policy, National University of Singapore

Nursyahida Ahmad

Research Assistant, Asia Competitiveness Institute
Lee Kuan Yew School of Public Policy, National University of Singapore

S Shalini Sivakrishnan

Research Assistant, Asia Competitiveness Institute
Lee Kuan Yew School of Public Policy, National University of Singapore

Doris Liew Wan Yin

Research Assistant, Asia Competitiveness Institute Lee Kuan Yew School of Public Policy, National University of Singapore

🗻 Special Remarks 🗢

Bambang Brodjonegoro

Minister for National Development Planning Agency, Republic of Indonesia

∞ Reviewers ∞

Nguyen Manh Hai

Director of Public Service Policy Department, Central Institute for Economic Management, Vietnam

Kasan Muhri

Head of Trade Policy Analysis and Development Agency, Ministry of Trade, Republic of Indonesia









Published by

World Scientific Publishing Co. Pte. Ltd.

5 Toh Tuck Link, Singapore 596224

USA office: 27 Warren Street, Suite 401-402, Hackensack, NJ 07601 UK office: 57 Shelton Street, Covent Garden, London WC2H 9HE

British Library Cataloguing-in-Publication Data

A catalogue record for this book is available from the British Library.

Asia Competitiveness Institute – World Scientific Series ANNUAL COMPETITIVENESS ANALYSIS AND IMPACT ESTIMATION OF EXCHANGE RATES ON EXPORTS FROM SUB-NATIONAL ECONOMIES OF INDONESIA

Copyright © 2019 by World Scientific Publishing Co. Pte. Ltd.

All rights reserved. This book, or parts thereof, may not be reproduced in any form or by any means, electronic or mechanical, including photocopying, recording or any information storage and retrieval system now known or to be invented, without written permission from the publisher.

For photocopying of material in this volume, please pay a copying fee through the Copyright Clearance Center, Inc., 222 Rosewood Drive, Danvers, MA 01923, USA. In this case permission to photocopy is not required from the publisher.

ISBN 978-981-120-784-6

Desk Editor: Jiang Yulin

Typeset by Stallion Press

Email: enquiries@stallionpress.com

Printed in Singapore

Contents

About Asia	Competitiveness Institute (ACI)	iii
Foreword		xix
Preface		xxi
Acknowledg	gements	xxiii
About the A	uthors	XXV
List of Abbi	reviations	xxvii
List of Prov	inces	xxxiii
List of Table	es and Figures	XXXV
Chapter 1	Introduction	1
	1.1 Why This Book and for Whom	1
	1.2 Overview of Indonesia's Recent Economic Developments	2 3
	1.2.1 Growth Trends and Prospects	3
	1.2.2 Fiscal and Monetary Trends	7
	1.2.3 Trade Performance and Investment Outlook	10
	1.2.4 Key Challenges amid Subdued Growth	14
	1.2.4.1 Imbalanced and Insufficient Growth Drivers	15
	1.2.4.2 Human Capital and Productivity Imperatives	16
	1.2.4.3 Infrastructure Gap	16
	1.2.5 Infrastructure Financing and Development	17
	1.2.5.1 Public–Private Partnerships	18
	1.2.5.2 Non-Government Budget Investment Financing	18
	1.2.5.3 Blended Finance Scheme	20
	1.3 Structure and Content of the Book	20
	References	23
Chapter 2	2018 Annual Update on Competitiveness Analysis	
	of 34 Indonesian Provinces	27
	2.1 Introductory Notes	27
	2.1.1 Broad Sweep of Competitiveness Review	28
	2.1.2 Competitiveness Analyses of Indonesia	28

2.2 Research Methodology 31 2.2.1 ACI's Competitiveness Framework 31 2.2.2 Indicators and Data Sources 34 2.2.2.1 Formal Government Statistics 34 2.2.2.2 Surveys in Each Province 34 2.2.2.3 Firm Demographics 36 2.2.3 The Standardised Score 39 39 2.2.4 What-if Simulation Analysis 2.2.5 Shapley Value 39 2.2.5.1 Shapley Weightage — The "Bottom-Up" Approach 40 2.2.5.2 Comparison between the Shapley Method and the Entropy Method 41 2.3 Competitiveness Analysis Results 42 2.3.1 Ranking and Scores for Overall Competitiveness 43 2.3.2 Ranking and Scores by Four Environments 47 2.3.2.1 Macroeconomic Stability 47 2.3.2.2 Government and Institutional Setting 51 2.3.2.3 Financial, Businesses and Manpower Conditions 56 2.3.2.4 Quality of Life and Infrastructure Development 60 2.3.3 What-if Simulation Analysis on Overall Competitiveness 64 2.3.4 What-if Simulation Analysis on Four Environments 67 2.3.5 Median and Maximum Competitiveness Web Analyses 73 2.3.6 Shapley Value: Comparing Competitiveness Results Based on Equal and Shapley Weightage 75 2.3.6.1 Comparison of Results for Overall Competitiveness Based on Equal Weight and Shapley Weight Methods 76 2.3.6.2 Comparison of Results for Four Environments Based on Equal Weight and Shapley Weight Methods 78 2.4 Concluding Notes and Policy Implications 83 References 87 Chapter 3 2018 Annual Update on Competitiveness Analysis of Six **Indonesian Regions** 91 3.1 Introductory Notes 91 3.2 Research Methodology: A Note on Regional Data Aggregation 95 3.3 Competitiveness Analysis Results 96 3.3.1 Ranking and Scores for Overall Competitiveness 96 3.3.2 Ranking and Scores by Four Environments 99 3.3.2.1 Macroeconomic Stability 99 3.3.2.2 Government and Institutional Setting 102 3.3.2.3 Financial, Businesses and Manpower Conditions 105 Contents xi

	3.3.2.4 Quality of Life and Infrastructure Development	108
	3.3.3 Median and Maximum Competitivenes Web Analysis	111
	3.4 Concluding Notes and Policy Implications	116
	References	117
	Discussant Note 3.1	
	Dr Nguyen Manh Hai	
	Director of Public Service Policy Department,	
	Central Institute for Economic Management, Vietnam	119
Chapter 4	Impact Estimation of Real Effective Exchange Rates on	
	Exports from Sub-National Economies of Indonesia	121
	4.1 Introduction and Motivation	121
	4.2 Trends and Patterns of Indonesia's Exports	125
	4.2.1 Trends and Patterns of Indonesia's Exports at National Level	125
	4.2.1.1 Real Exports	125
	4.2.1.2 Exports by Oil & Gas and Non-Oil & Gas	127
	4.2.1.3 Exports by Types of Goods and Services	128
	4.2.1.4 Exports by Country of Destination	130
	4.2.2 Trends and Patterns of Indonesia's Exports at	
	Sub-National Level	132
	4.3 Literature Review	134
	4.3.1 General Literature	134
	4.3.2 Indonesia-Specific Literature	135
	4.4 Empirical Model and Data Description	141
	4.4.1 Empirical Model	141
	4.4.2 Data Sources and Definitions	142
	4.4.2.1 Exports	142
	4.4.2.2 Real Effective Exchange Rates (REER)	142
	4.4.2.3 World Demand	144
	4.4.2.4 Competitiveness Index	144
	4.5 Empirical Results	145
	4.5.1 Baseline Results	146
	4.5.2 What-if Simulation	147
	4.5.3 Robustness Checks	149
	4.6 Conclusions and Policy Implications	152
	References	153
	Discussant Note 4.1	
	Dr Kasan Muhri	
	Head of Trade Policy Analysis and Development Agency,	
	Ministry of Trade, Republic of Indonesia	158

Annual Competitiveness Analysis and Impact Estimation of Exchange Rates on Exports from Sub-National Economies of Indonesia Downloaded from www.worldscientific.com by 116.206.13.174 on 11/25/19. Re-use and distribution is strictly not permitted, except for Open Access articles.

Chapter 5	Commentary on Recent Developments in 34 Indonesian Provinces	163
	5.1 Introductory Notes	163
	5.2 Commentary on Recent Developments in Aceh, 2016–2018	164
	by Abd. Jamal, Universitas Syiah Kuala	
	5.2.1 Economic Conditions	164
	5.2.2 Social Conditions and Development	164
	5.2.3 Provincial Government Policies	165
	5.2.4 Local Political Scene	165
	5.3 Commentary on Recent Developments in Bali, 2016–2018	166
	by I Wayan Sukadana, Universitas Udayana	
	5.3.1 Economic Conditions	166
	5.3.2 Social Conditions and Development	166
	5.3.3 Provincial Government Policies	167
	5.3.4 Local Political Scene	167
	5.4 Commentary on Recent Developments in Bangka Belitung	
	Islands, 2016–2018	168
	by Eddy Jajang Jaya Atmaja, Agus Hartoko and Ghiri Basuki Putra,	
	Universitas Bangka Belitung	
	5.4.1 Economic Conditions	168
	5.4.2 Social Conditions and Development	168
	5.4.3 Provincial Government Policies	169
	5.4.4 Local Political Scene	169
	5.5 Commentary on Recent Developments in Banten, 2016–2018	170
	by Asia Competitiveness Institute	
	5.5.1 Economic Conditions	170
	5.5.2 Social Conditions and Development	170
	5.5.3 Provincial Government Policies	171
	5.5.4 Local Political Scene	171
	5.6 Commentary on Recent Developments in Bengkulu, 2016–2018	172
	by Muhamad Abduh, Universitas Bengkulu	
	5.6.1 Economic Conditions	172
	5.6.2 Social Conditions and Development	172
	5.6.3 Provincial Government Policies	173
	5.6.4 Local Political Scene	173
	5.7 Commentary on Recent Developments in Central Java, 2016–2018	174
	by Firmansyah, Universitas Diponegoro	
	5.7.1 Economic Conditions	174
	5.7.2 Social Conditions and Development	174
	5.7.3 Provincial Government Policies	175
	5.7.4 Local Political Scene	175

Contents xiii

5.8 Commentary on Recent Developments in Central Kalimantan,	
2016–2018	176
by Miar, Universitas Palangkaraya	
5.8.1 Economic Conditions	176
5.8.2 Social Conditions and Development	176
5.8.3 Provincial Government Policies	177
5.8.4 Local Political Scene	177
5.9 Commentary on Recent Developments in Central Sulawesi,	
2016–2018	178
by Chairil Anwar, Universitas Tadulako	
5.9.1 Economic Conditions	178
5.9.2 Social Conditions and Development	178
5.9.3 Provincial Government Policies	179
5.9.4 Local Political Scene	179
5.10 Commentary on Recent Developments in DI Yogyakarta,	
2016–2018	180
by Taufiq Adiyanto and Putra Perdana, Universitas Gadjah Mada	
5.10.1 Economic Conditions	180
5.10.2 Social Conditions and Development	180
5.10.3 Provincial Government Policies	181
5.10.4 Local Political Scene	181
5.11 Commentary on Recent Developments in DKI Jakarta, 2016–2018	182
by Y.B. Kadarusman, Universitas Prasetiya Mulya	
5.11.1 Economic Conditions	182
5.11.2 Social Conditions and Development	182
5.11.3 Provincial Government Policies	183
5.11.4 Local Political Scene	183
5.12 Commentary on Recent Developments in East Java, 2016–2018	184
by Rudi Purwono and M. Khoerul Mubin, Universitas Airlangga	
5.12.1 Economic Conditions	184
5.12.2 Social Conditions and Development	184
5.12.3 Provincial Government Policies	185
5.12.4 Local Political Scene	185
5.13 Commentary on Recent Developments in East Kalimantan,	106
2016–2018	186
by Irwan Gani and Muliati, Universitas Mulawarman	100
5.13.1 Economic Conditions	186
5.13.2 Social Conditions and Development	186
5.13.3 Provincial Government Policies	187
5.13.4 Local Political Scene	187

5.14 Commentary on Recent Developments in East Nusa Tenggara, 2016-2018 188 by Asia Competitiveness Institute 5.14.1 Economic Conditions 188 5.14.2 Social Conditions and Development 188 5.14.3 Provincial Government Policies 189 5.14.4 Local Political Scene 189 5.15 Commentary on Recent Developments in Gorontalo, 2016–2018 190 by Sudirman, Universitas Negeri Gorontalo 5.15.1 Economic Conditions 190 5.15.2 Social Conditions and Development 190 5.15.3 Provincial Government Policies 191 5.15.4 Local Political Scene 191 5.16 Commentary on Recent Developments in Jambi, 2016–2018 192 by H. Syamsurijal Tan, Universitas Jambi 5.16.1 Economic Conditions 192 5.16.2 Social Conditions and Development 192 5.16.3 Provincial Government Policies 193 5.16.4 Local Political Scene 193 5.17 Commentary on Recent Developments in Lampung, 2016–2018 194 by Ayi Ahadiat, Universitas Lampung 5.17.1 Economic Conditions 194 5.17.2 Social Conditions and Development 194 5.17.3 Provincial Government Policies 195 5.17.4 Local Political Scene 195 5.18 Commentary on Recent Developments in Maluku, 2016–2018 196 by Djufri Rays Pattilouw, Universitas Pattimura 5.18.1 Economic Conditions 196 5.18.2 Social Conditions and Development 196 5.18.3 Provincial Government Policies 197 5.18.4 Local Political Scene 197 5.19 Commentary on Recent Developments in North Kalimantan, 2016-2018 198 by Ahmad Juliana, Universitas Borneo Tarakan 5.19.1 Economic Conditions 198 5.19.2 Social Conditions and Development 198 5.19.3 Provincial Government Policies 199 5.19.4 Local Political Scene 199 5.20 Commentary on Recent Developments in North Maluku, 2016-2018 200 by Muhammad Asril, Universitas Khairun 5.20.1 Economic Conditions 200 5.20.2 Social Conditions and Development 200 Contents xv

5.20.3 Provincial Government Policies	201
5.20.4 Local Political Scene	201
5.21 Commentary on Recent Developments in North Sulawesi,	
2016–2018	202
by Herman Karamoy, Tri Oldy Rotinsulu, and Hizkia Tasik,	
Universitas Sam Ratulangi	
5.21.1 Economic Conditions	202
5.21.2 Social Conditions and Development	202
5.21.3 Provincial Government Policies	203
5.21.4 Local Political Scene	203
5.22 Commentary on Recent Developments in North Sumatra,	
2016–2018	204
by Armin Rahmansyah Nasution, Universitas Negeri Medan	
5.22.1 Economic Conditions	204
5.22.2 Social Conditions and Development	204
5.22.3 Provincial Government Policies	205
5.22.4 Local Political Scene	205
5.23 Commentary on Recent Developments in Papua, 2016–2018	206
by Balthasar Kambuaya, Universitas Cenderawasih Jayapura Papua	
5.23.1 Economic Conditions	206
5.23.2 Social Conditions and Development	206
5.23.3 Provincial Government Policies	207
5.23.4 Local Political Scene	207
5.24 Commentary on Recent Developments in Riau, 2016–2018	208
by Asia Competitiveness Institute	
5.24.1 Economic Conditions	208
5.24.2 Social Conditions and Development	208
5.24.3 Provincial Government Policies	209
5.24.4 Local Political Scene	209
5.25 Commentary on Recent Developments in Riau Islands,	
2016–2018	210
by Bambang Hendrawan, Politeknik Negeri Batam	
5.25.1 Economic Conditions	210
5.25.2 Social Conditions and Development	210
5.25.3 Provincial Government Policies	211
5.25.4 Local Political Scene	211
5.26 Commentary on Recent Developments in South Kalimantan,	
2016–2018	212
by Arief Budiman, Universitas Lambung Mangkurat	
5.26.1 Economic Conditions	212
5.26.2 Social Conditions and Development	212
5.26.3 Provincial Government Policies	213
5.26.4 Local Political Scene	213

Annual Competitiveness Analysis and Impact Estimation of Exchange Rates on Exports from Sub-National Economies of Indonesia Downloaded from www.worldscientific.com by 116.206.13.174 on 11/25/19. Re-use and distribution is strictly not permitted, except for Open Access articles.

5.27 Commentary on Recent Developments in South Sulawesi,	
2016–2018	214
by Asia Competitiveness Institute	
5.27.1 Economic Conditions	214
5.27.2 Social Conditions and Development	214
5.27.3 Provincial Government Policies	215
5.27.4 Local Political Scene	215
5.28 Commentary on Recent Developments in South Sumatra,	
2016–2018	216
by Taufiq Marwa and Mukhlis, Universitas Sriwijaya	
5.28.1 Economic Conditions	216
5.28.2 Social Conditions and Development	216
5.28.3 Provincial Government Policies	217
5.28.4 Local Political Scene	217
5.29 Commentary on Recent Developments in Southeast Sulawesi,	
2016–2018	218
by Asia Competitiveness Institute	
5.29.1 Economic Conditions	218
5.29.2 Social Conditions and Development	218
5.29.3 Provincial Government Policies	219
5.29.4 Local Political Scene	219
5.30 Commentary on Recent Developments in West Java,	
2016–2018	220
by Maman Setiawan, Universitas Padjadjaran	
5.30.1 Economic Conditions	220
5.30.2 Social Conditions and Development	220
5.30.3 Provincial Government Policies	221
5.30.4 Local Political Scene	221
5.31 Commentary on Recent Developments in	
West Kalimantan, 2016–2018	222
by Heriyadi, Universitas Tanjungpura	
5.31.1 Economic Conditions	222
5.31.2 Social Conditions and Development	222
5.31.3 Provincial Government Policies	223
5.31.4 Local Political Scene	223
5.32 Commentary on Recent Developments in	
West Nusa Tenggara, 2016–2018	224
by Mansur Afifi, Universitas Mataram	
5.32.1 Economic Conditions	224
5.32.2 Social Conditions and Development	224
5.32.3 Provincial Government Policies	225
5.32.4 Local Political Scene	225

Contents xvii

	5.33 Commentary on Recent Developments in West Papua, 2016–2018	226
	by Muhammad Guzali Tafala, Universitas Papua Manokwari	
	5.33.1 Economic Conditions	226
	5.33.2 Social Conditions and Development	226
	5.33.3 Provincial Government Policies	227
	5.33.4 Local Political Scene	227
	5.34 Commentary on Recent Developments in West Sulawesi,	
	2016–2018	228
	by Abdul Kadir Paloloang, Universitas Sulawesi Barat	
	5.34.1 Economic Conditions	228
	5.34.2 Social Conditions and Development	228
	5.34.3 Provincial Government Policies	229
	5.34.4 Local Political Scene	229
	5.35 Commentary on Recent Developments in West Sumatra,	
	2016–2018	230
	by Syafruddin Karimi, Universitas Andalas	
	5.35.1 Economic Conditions	230
	5.35.2 Social Conditions and Development	230
	5.35.3 Provincial Government Policies	231
	5.35.4 Local Political Scene	231
	5.36 Concluding Remarks	232
	References	233
Chapter 6	Conclusion	241
	6.1 Summary of Key Findings	241
	6.2 Concluding Remarks: Identifying the Drivers of Growth	243
	6.2.1 Prioritising Key Special Economic Zones	244
	6.2.2 Enhancing the Role of Micro, Small and Medium Enterprises	246
	6.2.3 Improving Quality Decentralisation	249
	6.3 Future Research Agenda: Welfare Spending and Budget Sustainability	250
	References	252
Appendices		
Appendix 1	List of Indicators for the 2018 Competitiveness Index and Ranking	
	for Indonesian Provinces and Regions	257
Appendix 2	Algorithm for Computation of the Provincial and Regional	
	Competitiveness Index and Ranking Using Equal Weights	265
Appendix 3	Algorithm for Computation of the Provincial and Regional	
	Competitiveness Index and Ranking Using Shapley Weights	269
Appendix 4	Notes on Data Aggregation of Competitiveness Indicators from	
	Provincial to Regional Level	273
Appendix 5	2018 Competitiveness Profile of Indonesian Provinces	279

Foreword

The year 2018 marks the sixth year of collaboration between the Indonesian Employers' Association (APINDO) and the Asia Competitiveness Institute (ACI). Since 2012, APINDO has supported one of ACI's flagship research projects on the annual study of Indonesia's sub-national competitiveness. Such localised study requires empirical data from the ground, which is gathered through field trips and interaction with the local stakeholders. With provincial chapters across all provinces, APINDO is proud to have once again collaborated with ACI by providing coordination support, thus enabling the research team to interact with local business owners and operators who are APINDO members in all 34 provinces of Indonesia.

Given the expansiveness of Indonesia, economic conditions in one province greatly differ from another. The ACI competitiveness study helps to identify the key strengths and weaknesses of each province. More importantly, the ACI study benchmarks these provinces to one another, thus promoting desirable healthy competition which will not only boost an individual province's competitiveness but also Indonesia's competitiveness as a whole.

Against this backdrop, APINDO extends its support for the release of the *Annual Competitiveness Analysis and Impact Estimation of Exchange Rates on Exports from Sub-National Economies of Indonesia*. Various important value additions can be drawn from this current edition. In particular, this year's thematic chapter discusses exports as an important driver of growth for Indonesia. Apart from national and regional efforts to ease the flow of trade within and beyond Indonesia, exports are also dependent on national-level policies such as that on exchange rates. The research finding on the impact of exchange rate fluctuations on exports from Indonesia's sub-national economies is thus an important and beneficial one not just for academics and policymakers but also as a reference to business owners to craft their trade and business strategy in the presence of exchange rate dynamics. This edition also continues to provide rich insights on individual provinces through the commentaries on recent developments in the 34 Indonesian provinces as well as snapshots of the competitiveness profile for each province.

To sum up, ACI's continued efforts to enrich its research with useful analysis and information are a testament to the institute's dedication in producing rigorous and meaningful research. I commemorate ACI for its insightful analysis and hope to continue the collaboration with the institute in future projects.

Hariyadi Sukamdani Chairman Indonesian Employers' Association (APINDO)

Preface

As the largest economy and most populous nation in Southeast Asia, Indonesia has the potential to be an economic powerhouse in the broader Asian region alongside China and India. Under President Joko Widodo's administration, various economic reforms have been implemented to accelerate economic development and industrialisation.

Despite the progress to date, Indonesia's quest for more broad-based and sustainable growth is not without challenges. To illustrate, concrete achievements for the 12 special economic zones that have been proposed to spur growth across the nation are yet to be fully realized, as only four zones are operational, while others appear to still be under development. Indonesia also faces formidable economic challenges, including periodic balance of payment vulnerabilities, massive infrastructure gaps, as well as significant disparities across the various provinces.

While most competitiveness studies are undertaken at the national level, the Asia Competitiveness Institute (ACI) at Lee Kuan Yew School of Public Policy (LKYSPP), National University of Singapore (NUS) has conducted an empirical study to analyse and rank the competitiveness of Indonesia's six regional and 34 provincial economies. The information and findings from this study ought to assist policymakers in better understanding the strengths and weaknesses of each province and to fortify competitiveness at the provincial and regional levels. Increasing competitiveness at these sub-national levels ought to engender more growth engines beyond the region of Java and aid in the country's aim in developing more balanced growth across provinces.

Currently in its sixth iteration, ACI also includes a timely empirical analysis of the impact of exchange rates on exports from the provinces of Indonesia. I expect that ACI's annual competitiveness study on Indonesia will continue to serve as an important tool for policymakers to constructively hone Indonesia's strengths and assist in moving the country closer towards realising its formidable economic potential.

Ramkishen S. Rajan Vice Dean (Research) and Professor Lee Kuan Yew School of Public Policy National University of Singapore

5.4 Commentary on Recent Developments in Bangka Belitung Islands, 2016–2018

By: Eddy Jajang Jaya Atmaja, Agus Hartoko and Ghiri Basuki Putra Universitas Bangka Belitung



Source: ACI.

5.4.1 Economic Conditions

The economy of Bangka Belitung Islands has been growing from 4.11 percent in 2016 to 4.51 percent in 2017. The same rate of 4.51 percent persists until the second quarter of 2018, which was mainly contributed by sectors outside mining. Agriculture, forestry, and fisheries sectors are the major contributors to the growth figure at 8.71 percent, which was then dampened by the contraction of –3.67 percent in the mining sector. The positive aggregate growth albeit the negative growth of mining indicates that the government's policies to reduce Bangka Belitung Islands' economic dependency from mining are working.

The GRDP (constant) of Bangka Belitung Islands in 2017 is Rp 50.01 trillion, and the per capita GRDP in the same year is Rp 48.9 million. In terms of export, the value of export from Bangka Belitung Islands in 2017 is US\$173.1 million, which was an increase of 65.31 percent from the previous year. This is mainly caused by the increase in the value of lead export that increased by 90.22 percent compared to the previous year. Investment in 2017 for both foreign and domestic is mainly on agriculture, food industry, energy and water, and service industry.

5.4.2 Social Conditions and Development

During 2016–2018, HDI in Bangka Belitung Islands continues to increase, with 69.55 in 2016, 69.99 in 2017 and 70.67 in 2018. The upward trend was mainly caused by the positive trend in three components: life expectancy, average year of schooling, and per capita expenditure.

Within this period, the life expectancy in Bangka Belitung Islands has increased from 69.92 years in 2016 to 70.18 years in 2018. Average years of schooling for a child of seven years old today increased from 11.71 years in 2016 to 11.87 years in 2018. Mean years of schooling has also increased from 7.62 years in 2016 to 7.84 years in 2018. Per capita expenditure was used as a proxy to indicate the well-being of the people. The value itself has been increasing since 2016. From the value of Rp 11.96 million in 2016, it increases to Rp 12.67 million in 2018.

5.4.3 Provincial Government Policies

The government of Bangka Belitung has issued Regional Legislation No. 5, 2017 on Incentive and Ease of Investment, one of the factors contributing to the large number of domestic and foreign investments. The synergy between the administration and the parliament has also resulted in the issuance of Provincial Legislation No. 7, 2016 on the Masterplan of Tourism Development, Legislation No. 2, 2017 on Marine and Fisheries Management, and Legislation No. 13, 2017 on Cooperatives and Small Enterprises among other Regulations.

In addition to new regulations, the government has also carried out infrastructure developments, such as the improvement of road, airport and seaport, and power plant development. Furthermore, the development of a Special Economic Zone (SEZ) in Tanjung Kelayang, Belitung has begun as well.

5.4.4 Local Political Scene

Bangka Belitung Island is led by Dr H Erzaldi Rosman Djohan MM and Abdulah Fatah who won the 2017 elections by acquiring 38.94% of the votes over three other candidates. They were supported by the coalition of Gerindra, Nasdem, and PKB.

The Regional Parliament (DPRD) comprises representatives from PDI-P (10 seats), Golkar (seven seats), PPP (six seats), Gerindra (five seats), PKS (four seats), Demokrat (three seats), and PAN (three seats). In the Provincial Parliament, there is no coalition of opposition party because each representative carries the idea proposed by the regional and central committee of their respective parties. Even

Key Economic Indicators, 2016					
Land Area (km²)	16,424				
Population					
Total Population	1,401,800				
Urban Population (%)	53.20				
Poverty Rate (%)	5.04				
Labour Force	705,173				
Labour Force Participation Rate (%)	50.30				
Gross Regional Domestic Products (GRDP) — 2010 prices	Rupiah (million)				
GRDP	47,850,820				
GRDP (Non-minerals)	41,360,000				
GRDP per Capita	34.14				
GRDP per Capita (Non-minerals)	29.50				
Economic Composition	% of GRDP				
Primary Sector	32.62				
Secondary Sector	30.85				
Tertiary Sector	36.53				
Trade — 2010 prices	Rupiah (million)				
Exports	11,647,135				
Imports	1,191,195				
Top-3 exports: tin products: animal	and vegetable fat				

Top-3 exports: tin products; animal and vegetable fat and oils; coffee, tea and spices

Top-3 imports: nuclear reactors, boilers and mechanical appliances; mineral fuels and mineral oil products; ships and floating structures

Infrastructure	
Paved Roads (km)	4,259
Domestic Air Traffic (passengers)	2,786,056
International Air Traffic (passengers)	0
Domestic Cargo at Seaport (tons)	8,296,056
International Cargo at Seaport (tons)	779,020

Source: BPS Indonesia compiled by ACI.

with an upcoming election contest, the political environment of Bangka Belitung Islands is generally peaceful.

Appendix 5


2018 Competitiveness Profile of Indonesian Provinces

Appendix 5 provides a summary of the competitiveness results for each Indonesian province, based on ACI's 2018 Annual Update on Competitiveness Analysis of Indonesian Provinces.

Acch
Sumatra Region

ACI Competitiveness Index Ranking: 2
2013-2018

Competitiveness Index
2013-201



components of the ACI Competitiveness Index:

Each profile consists of five sections, each presenting various

2018 ACI Competitiveness Index: Ranking and Scores

This section present the province's ranking and standardised scores for Overall Competitiveness as well as the four environments of competitiveness.

- ACI Competitiveness Index Ranking: 2013–2018
 The bar-line chart depicts the five-year trend of the province's Overall Competitiveness ranking (line) and the ranks of the four environments of competitiveness (bars) since the beginning of ACI's analysis in 2013.
- 2018 ACI Competitiveness Index: Ranking and Scores by Sub-Environments

This web chart indicates the province's ranking and standardised scores for the 12 sub-environments of competitiveness relative to the median and maximum scores of the 34 provinces of Indonesia.

2018 ACI Competitiveness Index: Top-20 Percent Strongest and Weakest Indicators

For each province, the table on the left lists the top-20 indicators with the *highest* standardised scores while the table on the right lists the bottom-20 indicators with the *lowest* standardised scores among 105 indicators.

2018 ACI Competitiveness Index: What-if Simulation Ranking and Scores

This table shows the province's competitiveness rankings and standardised scores before and after the *what-if* simulation for Overall Competitiveness and the four environments. The scores are derived by improving the province's top-20 percent weakest indicators (listed in the table on the right in Section 4).

Bangka Belitung Islands

Sumatra Region

2018 ACI Competitiveness **Index: Ranking and Scores**

ACI Competitiveness Index Ranking: 2013-2018

2018 Overall **Competitiveness Index**

out of 34 provinces

std. score: -0.714

Macroeconomic Stability

29th

std. score: -0.695

Financial, **Businesses and** Manpower Conditions 15th

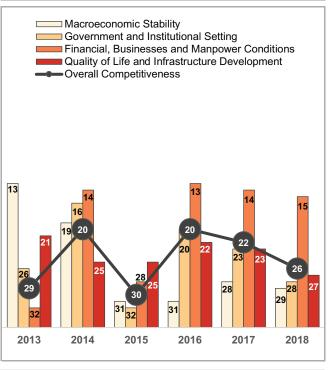
std. score: -0.047

Government and Institutional Setting **28**th

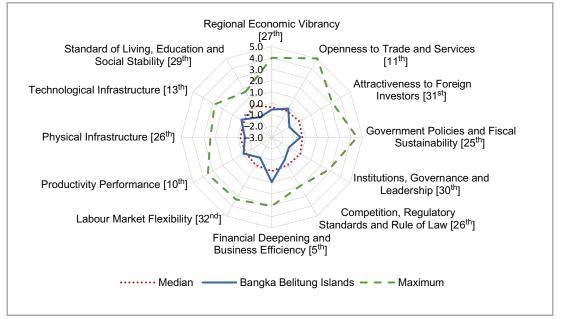
Quality of Life and Infrastructure Development **27**th

std. score: -0.673

std. score: -1.037



2018 ACI Competitiveness Index: Ranking and Scores by Sub-Environments



Note: [] shows rank out of 34 provinces.

Bangka Belitung Islands

Sumatra Region

2018 ACI Competitiveness Index: Top-20% Strongest and Weakest Indicators

Rank	20% Strongest Indicators S	td. Score	Envmt.	Rank	20% Weakest Indicators	Std. Score	Envmt.
1	Firms' equipment capacity	3.034	FBMC	85	Student–teacher ratio (senior high)	-0.858	QLID
2	Firms' performance	2.337	FBMC	86	Vibrancy of competition and collaboration	-0.956	GIS
3	Gini ratio	2.103	QLID	87	Student-teacher ratio (primary)	-0.977	QLID
4	Internet access in handphone	1.475	QLID	88	Internet access at school	-1.030	QLID
5	Internet access at home	1.444	QLID	89	Minimum wage per month	-1.067	FBMC
6	Lack of corruption	0.955	GIS	90	Net school enrolment rate (senior high)	-1.153	QLID
7	Firms' application of IT	0.953	FBMC	91	Regulatory governance	-1.234	GIS
8	Openness to trade	0.922	MS	92	Government progress and expectation	-1.253	GIS
9	Ease of acquiring property	0.830	QLID	93	Rule of law	-1.315	GIS
10	Security	0.761	GIS	94	Government inclusiveness	-1.316	GIS
11	Households with state electricity services	0.689	QLID	95	Households with pipe water services	-1.549	QLID
12	Population growth	0.680	QLID	96	Quality of physical infrastructure	-1.668	QLID
13	Handphone ownership	0.575	QLID	97	Student–teacher ratio (junior high)	-1.750	QLID
14	Population per number of bank branches/offices	0.573	FBMC	98	Quality of technological infrastructure	-1.802	QLID
15	Crime rate	0.550	GIS	99	Investment promotion and management	-1.898	MS
16	Environmental quality index	0.496	QLID	100	Quality of education	-1.943	QLID
17	Population per medical worker	0.424	QLID	101	Quality of healthcare	-2.011	QLID
18	Adult illiteracy rate	0.404	QLID	102	Government efficiency	-2.147	GIS
19	Fatalities due to natural disaster	0.386	QLID	103	Labour relations	-2.344	FBMC
20	Urban population	0.364	QLID	104	Government auditor opinion	-2.408	GIS
21	Non-performing loans	0.360	FBMC	105	Affordability and accessibility of goods	-2.410	QLID

Note: MS: Macroeconomic Stability; GIS: Government and Institutional Setting;

FBMC: Financial, Businesses and Manpower Conditions; QLID: Quality of Life and Infrastructure Development.

2018 ACI Competitiveness Index: What-if Simulation Ranking and Scores

Overall Competitiveness					
		Before	After		
	Rank	26			
Score –0.714		0.001			
Macroeconomic Stability		nic Stability	Government and Institutional Setting		
	Before	After		Before	After
Rank	29	23	Rank	28	17
Score	-0.695	-0.418	Score	-1.037	-0.213
Financial, Businesses and Manpower Conditions		Qua	lity of Life and Infrastruct	ure Development	
	Before	After		Before	After
Rank	15	9	Rank	27	13
Score	-0.047	0.200	Score	-0.673	0.433

Note: Ranking and scores after simulation are derived by improving the province's top-20% weakest indicators.